# smar

# **Product Portfolio**











## **Pressure + Differential Pressure + Level**

### LD300 Series Pressure, Level and Flow Transmitters

The LD300 Series is a complete line of smart transmitters for differential, absolute, gauge, high static differential pressure and flow measurement as well as models for level, remote seal and sanitary applications. The LD300 Series is a robust and highly reliable solution for your process. For flow measurement, the transmitter offers user selectable square root function making it suitable for commonly used flow sensors. The large acceptance of the LD300 line is due to the use of a capacitive cell as pressure sensor, which keeps the digital signal from the pressure reading up to the transmitter output, increasing the device accuracy and stability. For applications requiring the highest accuracy, the LD300 series offer the model L1, with 0.04% accuracy. Three options of communications protocols for configuration, monitoring and diagnostic are available: HART<sup>\*</sup>, FOUNDATION™ fieldbus and PROFIBUS-PA.



- ± 0.075% accuracy for standard models;
- ± 0.040% accuracy for L1 models (high performance);
- ± 0.2% of URL stability Guarantee for 12 years;
- Wide range of pressures, up to 40 MPa (5800 psi);
- 120:1 rangeability;
- 100 ms total response time;
- PID control capability;
- Advanced diagnostics;
- Bi-directional flow measurement;
- Support for DD, EDDL and FDT/DTM;
- Built-in transient suppression;
- Low Total Probable Error;
- Multifunction rotary display;
- Simple (zero and span) and complete local adjustment;
- Weather proof, explosion proof and intrinsically safe.

## LD400 HART<sup>®</sup> Pressure, Level and Flow Transmitters

The LD400 Series is a complete line of smart transmitters for differential, absolute, gauge, high static differential pressure and flow measurement as well as models for level, remote seal and sanitary applications. LD400 offers the best solution for all field applications demanding the highest performance. It is a robust and highly reliable solution for pressure, level and flow measurement. It has high flexibility in applications due to use of a capacitive cell as pressure sensor, which keeps the digital signal from the pressure reading up to the transmitter output, increasing the device accuracy and stability. All the processing is made by the HT3012, a powerful mathematical co-processor and a 16-bit CPU that ensures a fast response time and high performance for the transmitter. The LD400 is SIL 2 and SIL 3 certified by TUV in compliance with the IEC 61508-2010 for using in Safety Instrumented Systems (SIS). LD400 is the best choice to increase productivity and ensure process reliability and safety.

- ± 0.045% accuracy;
- 200:1 rangeability;
- 35 ms total response time;
- Non-polarity power supply input;
- HART<sup>®</sup> Protocol;
- Suitable for installations requiring SIL2 and SIL3.







## **Pressure + Differential Pressure + Level**

## LD400 WirelessHART<sup>™</sup> Pressure, Level and Flow Transmitters

The LD400 WirelessHART<sup>™</sup> Series is a complete line of smart transmitters for differential, absolute, gauge, high static differential pressure and flow measurement as well as models for level, remote seal and sanitary applications. LD400 WirelessHART<sup>™</sup> offers the best solution for all field applications demanding data wireless transmission and highest performance. It is a robust and highly reliable solution for pressure, level and flow measurement. It works in mesh network that is self-organizing, has low power consumption and has long life battery power.

- ± 0.045% accuracy;
- ± 0.2% of URL Stability Guarantee for 12 years;
- 200:1 rangeability;
- Advanced diagnostics;
- Support for DD, EDDL and FDT/DTM;
- Local adjustment (zero and span calibration) and complete;
- Low Total Probable Error;
- Repeater/router function in mesh network;
- "Burst Mode" for sending periodics statements;
- Battery operation for long duration;
- WirelessHART<sup>™</sup> Protocol.

LD400G WirelessHART<sup>™</sup>

The LD400 Inline WirelessHART<sup>™</sup> transmitter allow liquid, vapors and gas gage pressure measurement, or liquid level measurement in open or closed non-pressurized tanks. Several process connection options are available for installations directly on the pipe or tank, without impulse lines and bracketing in most installations.

- ± 0.075% accuracy;
- Wetted parts: AISI 316L or Hastelloy C276.

LD400I WirelessHART<sup>™</sup>

The LD400 Insertion WirelessHART<sup>™</sup> level transmitter with extended probe is a simple option for measuring liquids in open tanks, closed non-pressurized tanks, channels, wells etc. Several types of bracketing enable a quick and fast installation on the top of the tank, for example, using existing manholes, to avoid tank drilling.

- ± 0.2% accuracy;
- Several probe lengths up to 3200 mm;
- Extended probe material: AISI304L or AISI316L;
- Diaphragm material: AISI316L or Hastelloy C276.









Wireless HART



## Pressure + Level

## **LD290 Series** Gage Pressure Transmitter and Level

The LD290M models are an economical alternative for gauge pressure and level transmitters. It is based on a field-proven capacitive sensor that provides reliable, safe operation and high performance. As there is no A/D conversion on pressure reading, errors and drifts during conversions are eliminated. A temperature sensor provides temperature compensations, which combined with the sensor precision, results in high accuracy and stability for the LD290 Series. This lightweight design can eliminate the need for mounting brackets. In many applications they can be attached directly to the process without the use of impulse lines. The coupling of remote seals and sanitary connections are also available for all of the LD290 Series.

The LD290L models were designed to be a low cost alternative for level measurement in non-pressurized tanks. The process connection is a slip-on flange in Plated Cabon Steel, 304 SST or 316 SST. The LD290L (4-20 mA), LD291L (4-20 mA + HART<sup>®</sup>), LD292L (FOUNDATION™ fieldbus) and LD293L (PROFIBUS-PA) versions are available.

The LD290I models are gauge pressure transmitter with an extended probe for level measurement in non-pressurized tanks. A probe, in several lengths, with a sensor in its ends, is immersed in the process fluid, providing the level of the liquid in the tank. Several process connections options are available.

The LD290 Series have the following characteristics:

- ± 0.2% accuracy;
- Several probe lenghts up to 3200 mm;
- Totally digital, including sensor, electronics and communication;
- Several options for process connections;
- Extended probe material: AISI304L or AISI316L;
- Simple (zero and span) and complete local adjustment;
- MTBF (Mean Time Between Failures) of 239 years;
- 40:1 rangeability;

smar

- Configuration and remote diagnostics by HPC401, CONF401, DDCON 100 and FDT/DTM;
- Multifunction rotary display;
- Digital communication via HART<sup>®</sup>, FOUNDATION<sup>™</sup> Fieldbus, and PROFIBUS-PA protocols;
- Weather proof, explosion proof and intrinsically safe;
- Built-in transient suppression.









## **Pressure + Level**

## LD1.0 **Economic Capacitive Pressure Transmitter**

The Smar LD1.0 is an Economic Capacitive Pressure Transmitter and was designed for liquid, gas and steam gauge pressure measurement in several industrial applications such as, industrial process measurement, pneumatic and hydraulic systems, pumps and compressors, machine and machining tools. This low price transmitter is the only one in its market category to use the capacitive sensor technology for pressure reading in a completely digital way, which provides excellent precision, repeatability and linearity for the measurement. The LD1.0 design features provide resistance to vibration, shock, great temperature variations, immunity to electromagnetic interference and other extreme environmental conditions that are typical in industrial applications.


The LD1.0 is the transmitter in its class that offers the best cost/benefit.

- . ± 0.2% accuracy;
- 4-20 mA output signal according to NAMUR NE43;
- HART<sup>®</sup> and PROFIBUS-PA Communication Protocols;
- Several Process Connections Options;
- Cabe Gland Electrical Connection - With no Polarity;
- Wide range of pressures, up to 150 bar;
- 50:1 Rangeability; •
- Operation Temperature: 40 to 85 °C; •
- Response time 200 ms;
- Zero and Span Local Adjustment;
- Configuration Protection with Password;
- Housing Material in 17-4PH / AISI316L;
- Diaphragm Material in Hastelloy C276; •
- Fill fluid in Silicone;
- Configuration via the HPC401 and CONF401;
- Support for DD, EDDL and FDT/DTM;
- IP65 rated enclosure.

### SR301 Series **Remote Seals**

The SR301 series is a complete Remote Seal line, which is coupled on the pressure transmitters to meet different applications such as very high or very low temperatures, areas of difficult access or with too much vibration.

- SR301T: Flanged remote seal for general applications. The flush connection is optional. •
- SR301E: Flanged remote seal with extension for general applications and it is very used • when the tank wall is coated.
- SR301P: Pancake type remote seal especially used in applications with limited installation area. It may be supplied optionally with flush connection.
- SR301Q: Pancake remote seal with extension. •
- SR301R: Threaded remote seal for general applications with a wide variety of threaded connections. Optionally it may be supplied with flush connection.
- SR301S: Sanitary remote seal especially designed for use in food industries and other • applications where sanitary connections are required.











## **Valve Positioner and Actuators**

## **FY300 Series** Smart Control Valve Positioner

The FY300 Series converts the input signals to pressure values, for the valve actuator to move its stem to the more appropriate and accurate openings, in order to carry out adequately the process control strategies. The FY300 Series is available in 4-20 mA or HART<sup>®</sup>, FOUNDATION<sup>™</sup> Fieldbus, and PROFIBUS-PA technologies. The valve position is measured by a magnetic sensor, without physical contact. The FY300 series presents a local magnetic sensor assembly, or remote mounting up to 20 m cable length for applications involving severe vibration, high temperatures or difficult access.

Appropriate for linear or rotary valve displacement, and for single action or double action valves. Automatic setup takes less than 3 minutes. Local adjustment without need to open the circuit housing. Universal mounting brackets for rotary or linear valves. Customized mounting brackets are available for different brands and models of control valves.

Connectivity with asset management and FDT/DTM (Field Device Tool/Device Type Manager) applications. The FY300 HART<sup>®</sup> can also be configured using third-party configuration tools, and also partially configured through local adjustment using the Smar magnetic tool. Provide important data for valve and actuator diagnostics, aimed at preventive and predictive actions. Smar offers PST (Partial Stroke Test) for free for the FY303.

- Travel: Linear Motion: 3 100 mm; Rotary Motion: 30° - 120°;
- Air pressure supply: 1.4 7 bar (20 100 psi);
- Flow Characterization: Linear, Equal Percentage, Quick Opening or configurable;
- Aluminum or 316 SST;
- Indicator with 4<sup>1</sup>/<sub>2</sub> numerical digit and 5-character alphanumerical;
- Certifications for Hazardous Areas: explosion-proof and intrinsically safe;
- Special Option: With Position Transmitter built-in on the terminal block of FY301 positioner, through a 4-20 mA output signal.

## **BFY-CL** Coupling Device

BFY-CL is a coupling device for the FY family of Smar positioners, for final elements of control and with strokes longer that 100 mm. The operation principle of BFY-CL is based on the oblique split rule, reducing an original long stroke to a short one, orthogonal to the original travel. Designed for ISO 6431 series cylinders - SAE1020 carbon and stainless steel materials.

The BFY-CL is used with the FY300 Series and FY400 Smar positioners - presented in three technology options: HART<sup>®</sup>, FOUNDATION™ fieldbus, and PROFIBUS-PA.

- For use in ISO 6431 series cylinders;
- 100 mm to 1000 mm cylinder and ruler strokes;
- 63 mm to 160 mm cylinders diameters;
- Carbon and stainless steel materials.









## **Valve Positioner and Actuators**

### **FY400 Series** Smart Valve Positioner

The FY400 Series is a device that converts an input electrical signal in position for control valve or other final control element with pneumatic actuator that receives signals in 4-20 mA current or in HART<sup>®</sup> protocol.

Local configuration with magnetic tool, without need to open the housing, makes it suitable for applications in hazardous areas. The portable configurators based on the HART<sup>®</sup> protocol, such as the HPC401 HART<sup>®</sup> Configurator, enables full access to the configuration parameters. Interface with the CONF401 and DDCON 100 application software on desktop or laptop.

The FY400 uses a non-contact position sensor. Optionally, the FY400 can be supplied with remote position sensor, available with up to 20 m cable length.

The FY400 has advanced diagnostics for control valves, fully configurable. Settings can be made by application programs based on FDT/DTM standard or by AssetView (Smar Asset Management system).

- Auto-tuning of the PID parameters;
- Partial Stroke test;
- Linear and rotary applications;
- Non-polarity power supply input;
- Travel: Linear Motion: 3 to 100 mm; Rotary Motion: 30° to 120°;
- Pressure Supply: 1.4 7 bar (20 100 psi);
- Flow Characterization: Linear, Equal Percentage, Quick Opening or configurable;
- Aluminum or 316 SST;
- Indicator with 4<sup>1</sup>/<sub>2</sub> numerical digits and 5-alphanumeric characters;
- Certifications for Hazardous Areas: explosion-proof and intrinsically safe;
- More than 100 types of configurable parameters for diagnostic of control valve.

### ACP300 Series Pneumatic Cylindric Actuator

ACP300 Series actuators are devices that receive an electrical signal and position their stem in accordance with the received signal. Available in the 4-20 mA, HART<sup>®</sup>, FOUNDATION<sup>™</sup> fieldbus, and PROFIBUS PA technology options for FY301, FY302, FY303 and FY400.

Available in the linear version, for 100 to 1000 mm displacements, or the rotary version.

The ACP300 cylinders are in compliance with the ISO 6431 standard, are self-lubricating, guide linkage, with magnetic piston for the purpose of using magnetic limit switches and double action with dampening.

The configurations can be made locally or remotely, facilitated by different FY options, without need to open the electronic housing.









## **Valve Positioner and Actuators**

Additionally, the ACP300 has the option for "remote position sensor", suitable for applications in high temperature, excessive vibration or even difficult local access.

- 20 to 100 psi pressure;
- Operation temperature: -20º to 80 ºC;
- Stroke available: 100 to 1000 mm;
- Diameters available: 63, 80, 100, 125 and 160 mm (consult Smar for other diameters options).
- Auto Setup;
- Bracket Material in Carbon Steel;
- Cylindrical material in cast aluminum with low copper percentage;

## **Electric Actuators**

## AD/AR/AL Electric Actuators

The Smar rotary actuators are designed to replace, with high reliability, the manual operation of valves in places of difficult access or high danger for the operator, mainly operations that require work regimes with high frequency of maneuvers. Additionally, they are recommended for high torque and quick positioning operations in valves whose total number of turns is large. It also has automatic process control capability in valves that operate in two extreme positions or for which modulation is required.



ACP Lines

- Simplicity of operation;
- Robustness;

smar

- Long durability;
- Protection against environmental attack and overload;
- Ease of maintenance;
- Precise positioning;
- IP65 rated enclosure.

## **Position**

## **TP300 Series** Smart Position Transmitter

The TP300 Series produces an output signal proportional to the displacement length of mechanical equipment. The TP300 Series is available in 4-20 mA, HART<sup>®</sup>, FOUNDATION<sup>™</sup> fieldbus, and PROFIBUS-PA technology options. Additionally, the TP290 is available in 4-20 mA technology option. The TP300 can be used to measure linear or rotary displacements. The position sensor used in the TP300 family is based on the Hall Effect, without mechanical contact. Additionally, the TP300 has the option for remote sensor position with extension cables up to 20 m. Suitable for applications in high temperature, excessive vibration or difficult local access.

The TP300 Position Transmitter can be configured locally with the Smar magnetic tool, without the need to open the electronic housing. Suitable for applications in hazardous area. In addition to local configuration, the TP300 Position Transmitter can be configured via HPC401 HART<sup>°</sup> Configurator manual or by any other manufacturer complying with HART<sup>°</sup> Foundation standards.

It is also possible to configure and operate the Position Transmitter with applications based on desktops for HART<sup>®</sup>, FOUNDATION<sup>™</sup> fieldbus and PROFIBUS-PA technology.

- Output signals: two-wire, 4-20 mA, HART<sup>®</sup>, FOUNDATION<sup>™</sup> fieldbus or PROFIBUS-PA **4-20 mA HART<sup>®</sup>**, technology options;
- Linear stroke: 3 to 100 mm;
- Rotary stroke: 30<sup>o</sup> to 120<sup>o</sup>;
- Indication: Rotary display, with 4½-numerical digits and 5-alphanumeric characters;
- Material: Aluminum or 316 SST;
- Temperature Limits: Ambient: -40 to 85 °C (-40 to 185 °F);
- Process: -40 to 100 °C (-40 to 212 °F);
- Humidity Limits: 0 to 100 % RH;
- Certification for Hazardous Area: explosion-proof, weather-proof and intrinsically safe.

## **TP400** *Wireless* **HART**<sup>™</sup> Wireless HART<sup>™</sup> Position Transmitter

The TP400 is a *Wireless*HART<sup>™</sup> transmitter for position measurement and it is part of the family of Smar devices. It can measure displacement or movement of rotary or linear type based on Hall effect non-contact sensor.

The digital technology and wireless communication provide an easy interface between the field and control room and several interesting features that considerably reduce the installation, operation and maintenance cost.

The TP400 *Wireless*HART<sup>™</sup> may be installed to monitor valves and actuators position or in any equipment with linear or rotary motion such as skylights, dampers, rollers spacing, crushers, etc. There is an option for remote sensor with cable length up to 20 m.



**Wireless**HART







## **TT300 Series** Smart Temperature Transmitters

The TT300 temperature transmitter line is a fully digital, accurate, and compact solution for temperature measurements. The TT300 transmitters accept different types of sensors with large measurement range, with 2, 3 and 4-wire connections. TT300 Series have several features that reduce the installation, operation and maintenance costs. They are suitable for direct field installation and are weather and explosion proof, and intrinsically safe for use in hazardous areas.

- ± 0.02% accuracy;
- Built-in thermocouples and RTD's linearization;
- True non-interactive zero and span;
- Remote configuration via the Hand-Held Terminal or the PC;
- Small and lightweight;
- Explosion proof and weather proof housing;
- EMC (Electromagnetic Compatibility) according to IEC standards;
- Write protection function;
- Intrinsically safe;
- Three technology options: HART<sup>®</sup>, FOUNDATION™ fieldbus, and PROFIBUS-PA;
- Support for DD/EDDL and FDT/DTM.

### **TT400 HART<sup>®</sup> SIS** Smart Temperature Transmitter

Safety Instrumented Systems are designed and used to prevent hazardous events, to protect people, the environment or prevent damage to process equipments. The SIS project is based on the damage that a failure can cause. The Smar TT400 HART<sup>®</sup> SIS is a transmitter mainly intended for temperature measuring using RTDs or thermocouples, and for SIL2 and SIL3 (redundancy) levels. This device can operate even with two sensors and in the following conditions:

- Simple measurement, only one sensor, providing a current output or via communication;
- Differential measurement, two sensors (same type), providing a current output or via communication;
- Backup measurement, two sensors (same type), providing a current output or via communication;
- Maximum, minimum or average measurement, two sensors (same type), providing a current output (only HART<sup>®</sup>).
- 0.02% accuracy;
- Single unit and several options for sensors and connections;
- Input signal isolation;
- Advanced diagnostics;
- Support for DD/EDDL and FDT/DTM;
- Sensor backup;

smar

Safety Certified to IEC 61508 by TÜV.







## Temperatura

## **TT400** *Wireless* **HART**<sup>™</sup> Wireless HART<sup>™</sup> Temperature Transmitter

TT400 *Wireless*HART<sup>™</sup> is used in all field applications demanding data wireless transmission. Smar TT400 *Wireless*HART<sup>™</sup> is a transmitter mainly intended for temperature measuring using RTDs or thermocouples. This device can operate even with two sensors and in the following conditions:

- Simple measurement, by using only one sensor;
- Differential measurement, with two sensors (same type);
- Backup measurement, with two sensors (same type);
- Maximum, minimum or average measurement, two sensors (same type).
- 0.02% accuracy;
- Single unit and several options for sensors and connections;
- Advanced diagnostics;
- Support for DD/EDDL and FDT/DTM;
- Sensor backup.

## **TT383** Eight Channels Temperature Transmitter

TT383 has independent channels to measure up to 8 (eight) different points. The temperature information is provided by the PROFIBUS-PA communication protocol and the measurement can be done via Thermocouples or RTD sensors. Some TT383 features:

- 8 (eight) temperature channels for several types of sensors;
- ± 0,03% accuracy;
- 2 or 3 wires sensor connections;
- Input signal isolation;
- DD/EDDL and FDT/DTM technologies based;
- Differential measurement;
- Sensor backup.





PROFU BUS

## **Density Transmitters / Concentration**

### **DT300 Series** Smart Density Transmitters

The DT300 smart density transmitters line was designed for the continuous measurement of liquid density and concentration in industrial processes. The complete line is available in the 4-20 mA + HART<sup>\*</sup>, FOUNDATION<sup>TM</sup> fieldbus, and PROFIBUS-PA technology options. These transmitters use an exclusive and patented technology to calculate the density, where a probe immersed in the process, with two pressure sensors and one temperature sensor, is connected to a capacitive sensor which calculates the  $\Delta P$  between the pressure sensors. With the  $\Delta P$  and temperature, a dedicated software calculates the density and concentration of the process fluid. This density/concentration may be expressed in g/cm<sup>3</sup>, kg/m<sup>3</sup>, lb/ft<sup>3</sup>, relative density, "Brix, "Bé, "INPM, °GL, "API, %Solids and %Concentration.

The DT300 may be installed in a pipe or directly in the process tank. The DT300 Series may be applied in Sugar & Ethanol Plants, Food Industry, Beverage Industry, Chemical & Petrochemical Industries, Pulp & Paper Industries, Oil & Gas Industries and Mining.

- Accuracy ± 0.0004 g/cm<sup>3</sup>;
- Range 0.5 5 g/cm<sup>3</sup>;
- Standard industrial and sanitary (3A) process connection;
- Multifunction rotary display;
- Two-wire loop powered;
- Several different wetted materials;
- Single integrated unit, without moving parts;
- Factory calibration and self-calibration;
- In-field re-calibration:

•

smar

- No standard reference required;
- No lab calibration required;
- No process shutdown.
- Continuous/self diagnostics;
- Weather proof, explosion proof and intrinsically safe;
- Totally digital; including sensor, electronics and communication;
- Configurable via local adjustment (FOUNDATION™ fieldbus and PROFIBUS-PA);
- Easy firmware upgrade (via Flash Memory Interface) for FOUNDATION™ fieldbus and PROFIBUS-PA.

## **DT400** *Wireless*HART<sup>™</sup> *Wireless*HART<sup>™</sup> Density Transmitter

The DT400 is a *Wireless*HART<sup>™</sup> density transmitter with digital communication designed for the continuous online measurement of liquid density, directly in industrial process. The DT400 *Wireless*HART<sup>™</sup> consists of a probe with two repeaters diaphragms immersed in the process. A temperature sensor located in the probe, between the two repeaters diaphragms automatically compensates temperature variations in the process. Special techniques in the production and assembly probe and temperature sensor ensure that small variations in the process temperature are quickly informed to the transmitter, which calculates the fluid density process accurately through dedicated software. Depending on the industrial process, density can be expressed in Density, Relative Density, °Brix, °Bé, °INPM, °GL, °API, %Solids and %Concentration. Locally, via HART<sup>®</sup> configurator, it is possible to perform calibration, monitoring and check diagnostics.







## **Density Transmitters / Concentration**

### **EDT300** Alcoholic Degree Measurement System

The EDT300 is a great solution for continuous online measurement of alcoholic degree. The measurement can be expressed as alcohol by volume (°GL) or alcohol by weight (°INPM).The EDT provides high accuracy and repeatability, besides of easy installation and maintenance. The EDT300 can be installed, for example, in the output of the ethanol distillation column. It is not necessary to cool the fluid since the EDT can measure the ethanol at the process temperature. The automatic control of this process can be done based on the alcoholic degree, affording excellent results, such as increased productivity and better control of product specifications. The EDT300 has 4-20 mA + HART<sup>\*</sup>, PROFIBUS-PA or FOUNDATION<sup>™</sup> fieldbus communication protocol for configuration, monitoring and diagnostics.

- ± 0.05% °INPM accuracy;
- Measuring range: 0 to 100 °INPM;
- Operation temperature: 10 to 100 °C;
- Input and output process connections: flange 1/2" ANSI B16.5.



## **Configurators**

### HI331 Bluetooth HART Interface

The Bluetooth HART HI331 interface is designed to connect PCs to HART networks via Bluetooth wireless technology. Once the HART side is connected, the user application software can configure, monitoring and report with HART instrumentation located up to 83.8 meters away.

- Bluetooth v2.0;
- Internal antenna;
- Rechargeable lithium battery by mini-USB connector;
- 128-bit high-security encryption;
- Compact size: 2.00 "x 2.75" x 0.80 "(50mm x 70mm x 20mm);
- Robust ABS plastic cabinet;
- 100% tested unit;
- 1 year warranty.





## **Converters**

## **IF300 Series** Triple Channel Current to Fieldbus Converter

The IF300 Series is a special group of devices for the transition of systems that still have conventional instrumentation with analog 4-20 mA or 0-20 mA signals. It allows up to 3 analog signals to be converted into fieldbus signals through fieldbus analog input function blocks. They are available in FOUNDATION<sup>™</sup> fieldbus or PROFIBUS-PA technologies.

- Power supply (H1 bus): 12 mA @ 9 to 32 Vdc;
- Analog input signal accepts any values between 0-20 mA;
- Three 0/4-20 mA current inputs with external power supply;
- Accuracy: ±0.03%;
- Material: Aluminum with low copper content or 316 SST;
- Configuration through an engineering station or magnetic tool;
- Hazardous Area Certification: explosion proof, weather proof and intrinsically safe;
- Function Blocks:
  - Up to 20 dynamically instantiable function blocks for the IF302 with backup master capacity (H1 network LAS);
  - 1 Physical (PHY), 3 Transducers (TRD), 3 Analog Input (AI) and 3 Totalizers (TOT) for IF303;
  - Fail safe functions.





## **FI300 Series** Triple Channel Fieldbus to Current Converter

The FI300 Series is a special group of devices for the transition of systems that still have conventional instrumentation with analog 4-20 mA signals. It allows up to 3 fieldbus control signals to be converted into 4-20 mA output current. They are available in FOUNDATION<sup>™</sup> fieldbus or PROFIBUS-PA technologies.

The converted signals can be used for speed control in frequency converters, valve positioners, electric actuators and other 4-20 mA inputs devices.

- Power supply (H1 bus): 12 mA @ 9 to 32 Vdc;
- Digital input signal:
  - FOUNDATION™ fieldbus (FI302), PROFIBUS-PA (FI303);
  - Three 4-20 mA current outputs with external power supply;
- Accuracy: ±0.1%;

•

- Material: Aluminum with low copper content or 316 SST;
- Configuration through an engineering station or magnetic tool;
- Hazardous Area Certification: explosion proof, weather proof and intrinsically safe;
- Function Blocks:
  - Up to 20 dynamically instantiable function blocks for the FI302 with backup master capacity (H1 network LAS);
  - 1 Physical (PHY), 3 Transducers (TRD), 3 Analog outputs (AO) for FI303;
  - Fail-safe functions.







## **Converters**

## **FP300 Series** Fieldbus Converter for Pressure

The FP300 Series pressure converters are designed as an interface for a FOUNDATION™ fieldbus or PROFIBUS-PA system, with a pneumatic actuator or a valve positioner. The FP300 series provides a pneumatic output signal proportional to an input received from a network FOUNDATION™ fieldbus or PROFIBUS-PA. The technology used in the FP300 Series allows easy interfacing between the field and the control room, and it has several interesting features that considerably reduce the installation, operation and maintenance costs. The function blocks concept has been introduced to make programming easier to users, who can now build and visualize complex control strategies. Present additional advantage in flexibility, once allow changing the control strategy without changing the wiring or any hardware. They can be locally configured using a magnetic tool, without having to open the device, eliminating the need for a configurator in many basic applications. The FP300 series is suitable for output pressures ranging from 3 psi to 15 psi or 3 psi to 30 psi extended range version. Besides the local settings, the FP300 Series can be configured remotely via the applications that meet the FOUNDATION™ fieldbus or PROFIBUS-PA standards. Smar makes available to its customers applications for both communication protocols, for where pneumatic actuators are indispensable or in plants that are still migrating from pneumatic to digital technology. The FP300 Series was designed to meet IP66 weatherproof requirements and has been submitted and approved for explosion-proof or intrinsically safe areas.





- Input: Digital only. FOUNDATION™ fieldbus or PROFIBUS-PA with bus power;
- Output: 3-15 psi (0.2-1.0 kg/cm<sup>2</sup>) or 3-30 psi (0.2-2.1 kg/cm<sup>2</sup>);
- Output capacity: 6.7 Nm<sup>3</sup>/h (4 scfm);
- Accuracy: 0.4 % of span;
- Bus powered: 9-32 Vdc;
- Quiescent current consumption: 12 mA.

## **FRI300** Fieldbus/Profibus Relay and Digital Input

The FRI300 Series makes it easier to integrate fieldbus and conventional signals, as solenoids, pumps, motors, alarm generation, etc. With two discrete inputs and two discrete outputs, the series can be mounted in the field without needing to extend the conventional cable to the control room. By using FOUNDATION™ fieldbus and PROFIBUS-PA Function Blocks, these inputs and outputs are easily integrated to the control loops.

- Discrete outputs and inputs connected directly to the fieldbus world;
- Input: Digital only. FOUNDATION™ fieldbus or PROFIBUS-PA bus-powered;
- Instantiable Function Blocks for FOUNDATION™ fieldbus on field regulatory and discrete control in the field;
- DI and DO Function Blocks on PROFIBUS-PA;
- Allows fieldbus connection to conventional discrete equipment;
- Reduces wiring costs;
- Backup master capability on the FOUNDATION™ fieldbus network;
- Supports EDDL and FDT/DTM.







16

## **Converters**

## **HCC301** HART<sup>®</sup> to Current Converter

The HCC301 is a HART<sup>\*</sup> Current Converter that transforms a digital variable obtained via HART<sup>\*</sup> communication into an analog current signal, allowing this variable to be monitored or controlled.

- Two-wire, 4 to 20 mA output signal, in compliance with NAMUR NE43 specification, • with super-imposed digital HART® Protocol communication;
- 1500 Vdc insulation;
- Power supply 12-45 Vdc;
- 0.04% Accuracy;
- 120 ms response time;
- HART<sup>®</sup> network primary master;
- Allows access to a secondary master.

**Power Supply** 

### **DF52/DF60** FOUNDATION<sup>™</sup> fieldbus H1 & PROFIBUS-PA Power Supply

These modules were specially designed to power the fieldbus networks. These power supplies are non-intrinsically safe devices with a 24 Vdc output, isolated, with short-circuit and overcurrent protection, besides failure indication.

- Input: 127 to 135 Vdc or 90 to 264 Vac (DF52), 20 to 30 Vdc (DF60);
- Output (Voltage): 24 Vdc ±1%;
- Current: 1.5 A (DF52), 850 mA (DF60);
- Output for failure indication: 1 A, 30 Vdc SPST (Closed contact).

### **DF50/DF56** Power Supply for Backplane

These redundant power supplies work independently or together with another redundant power supply module to ensure constant power supply to the DFI302 Smar control and process automation platform. When two redundant power supplies are used, in the failure condition, the backup will assume automatically the operation. A relay is provided to indicate failure on each power supply, indicating to the user when necessary to replace the faulty one.

- Input: 127 to 135 Vdc or 90 to 264 Vac (DF50), 20 to 30 Vdc (DF56);
- Outputs: 5 Vdc @ 3A: distributed by the internal bus through the DFI302 racks, to power the DF Modules circuits;
- 24 Vdc @ 300 mA: for external use via terminals; Power consumption: 72 VA (DF50), 42 W (DF56).

smar







HARTM



PROFI





## **Impedance for Power Supply**

## DF53/DF98

### Impedance for FOUNDATION™ fieldbus Power Supply

These modules were specially designed to provide appropriate impedance for H1 fieldbus networks in compliance with the IEC61158-2 standard in non-hazardous areas. The DF98 model has 2 ports and the DF53 has 4 ports. They have selectable bus terminators and control the network impedance in an active and non-isolated way for a broad frequency range.

- Input: 24 to 32 Vdc +/- 10%;
- Output: DF53: 340 mA per port | DF98: 500 mA per port;
- Maximum power dissipated: DF53: 2.26 W per port;
  - DF98: 3.43 W per port;
- Ambient Temperature Limits: 0 to 60 °C (32 to 140 °F).



### **Accessories**

### **BT302** FOUNDATION™ fieldbus & PROFIBUS-PA Terminator

The BT302 is a fieldbus bus terminator specifically designed for industrial plant applications. This device has been developed to comply with the requirements of IEC 61158-2 standard, and it can be used in safe or hazardous areas, to meet the intrinsic safety standards requirements. The BT302 device can be installed in panel or in distribution boxes.

- Maximum operational voltage: 35 Vdc;
- Input impedance: 100 Ω ± 2% @ 7.8 39 KHz;
- Intrinsic safety: FM, CEPEL, DMT, and CE.

## JM400 Junction Box for FOUNDATION™ fieldbus, PROFIBUS-PA, and 4-20 mA + HART<sup>®</sup> devices

Smar junction boxes were especially designed to facilitate fieldbus (FOUNDATION" fieldbus and PROFIBUS-PA), HART and conventional instrumentation (4-20 mA) connections. The IP66/68 rated enclosure combined with appropriate cable glands, protects the wire connections from dust, water, oil, and moisture. They may be used indoors or outdoors, and can withstand the most severe environments. Its design allows easy access to the terminals, without the use of special tools. The terminals are twin type at the four ends. They can be used as bus input and output according to the application convenience, keeping apart the wires that should be disconnected in case of device maintenance. This arrangement makes possible the disconnection of a single device keeping the continuity of the bus. The JM400-C3 offers protection against short circuits in the spurs (between + and – terminals), limiting the current to 50 mA on each. Thus, the short circuit indication LED and built-in terminator. In normal operation, each protection short-circuit has less than 1 mA of current consumption. After removing the short-circuit, the spur goes to normal operation and the protection circuit is disabled, turning off the LED.







## smar

#### **JB400**

### Smart Junction Box for 4,6 or 8 Spurs

- Smart Junction Box for fieldbus installations in compliance with the IEC61158-2 standard (PROFIBUS-PA and FOUNDATION<sup>™</sup> fieldbus) and for AS-i networks;
- 4, 6 or 8 spurs;
- Offers protection against short circuits in the spurs (between + and terminals of F, P, and A models), in the powering (between + and of the power supply for B, M, and D models), limiting the current so that the short circuit does not propagate. After removing the short circuit, the spur/powering goes back to normal operation;
- Fast and easy installation;
- Maintenance during plant operation.

## **IS400P** Power Distributor and Isolator

The Power Distributor and Isolator IS400P can be used in two ways: as power supply for two-wire transmitters, providing isolation between inputs and outputs, or to isolate 4-20 mA or 1-5 Vdc signals between inputs and outputs.

- Input: 4-20 mA using the integral power supply for two-wire transmitters, 4-20 mA, 1-5 Vdc;
- Output (A/B): 4-20 mA / 4-20 mA, 1-5 Vdc / 4-20 mA, 1-5 Vdc / 1-5 Vdc;
- Accuracy: 0.15%;
- Power supply: 24 Vdc ± 10%;
- Power consumption: 120 mA (maximum);
- Ambient temperature limits: 0 to 60 °C (32 to 140 °F).

## RHP303 PROFIBUS-DP/ Modbus RTU Hub Repeater

The RHP303 is a modular repeater designed to support the requirements of PROFIBUS networks and systems.

Applications and advantages:

- Ideal for dense networks;
- Bus segmentation and isolation in areas subjected to electromagnetic interference;
- Increase the system availability;
- Increase the cabling distance up to 1200m per channel;
- Baud rate from 9.6 kbits/s to 12 Mbits/s;
- Increase the number of devices up to 32 per segment;
- Use in hybrid topologies allowing spurs and tree/star topologies;
- PROFIBUS hub;
- 5 isolated channels with transient protection;
- No limits for repeaters in series or cascades;
- Economic, robust and easy installation solution;
- Applicable in Modbus RTU networks.









## Accessories

### **RP400** *Wireless*HART<sup>™</sup> Repeater

The RP400 is a *Wireless*HART<sup>™</sup> network dedicated device and its main function is to extend the network range working as a router manager, simplifying the design and implementation of a wireless network. The device is passive and has no actuation in the industrial process. The *Wireless*HART<sup>™</sup> communication network is structured as a mash. The Mesh network allows the network nodes to communicate with each other establishing redundant paths to the gateway, increasing the network availability. This type of networks also allows scalability simply by adding additional nodes or the RP400 repeaters into the network. Another characteristic is that the bigger is the network, the more reliable it becomes because more alternative paths will be created.

- WirelessHART<sup>™</sup> digital communication;
- Increase of communication routes, facilitating the *Wireless*HART<sup>™</sup> network scalability;
- Availability increase through alternative paths in the Mesh network;
- Excellent payout solution;
- Lithium primary batteries (Li-SOCI2) lasting up to 6 years;
- Maximum use with the Smar gateway DF100.

### IR290 4-20 mA Remote Indicator

The IR290 is a 4-20 mA remote indicator, used for monitoring analog variables in industrial and laboratorial processes with an accuracy of 0.1%. The local adjustment via the magnetic tool simplifies configuration done by the operators. It allows calibration from the 4-20 mA signal as well as the factory backup configuration which is password protected. It has several engineering units such as: mA, %, pressure units, temperature, flow, volume, density, etc.

### IR303 Remote PROFIBUS-PA Indicator

IR303 is a PROFIBUS-PA remote Indicator which works with any PROFIBUS-DP Class 1 master to display the output of remote PROFIBUS-PA devices. Up to eight cyclical variables from either one device or eight different devices can be monitored. The IR303 is distributed on the PROFIBUS-PA bus and allows the user to visualize devices at easy-to-access locations without moving to the actual location where devices are installed, or entering difficult-to-access or hazardous sites. It is a perfect match to work with the TT383 - Eight Input Temperature Transmitter with PROFIBUS-PA.

Wireless<mark>HART</mark>









## **WSP300** Smart Protector for 4, 6 or 8 spurs

WSP300 offers protection against short circuits in the spurs (between + and – terminals of Foundation fieldbus, PROFIBUS-PA), in the powering (between + and – of the power supply for PROFIBUS-DP and Modbus), limiting the current so that the short circuit does not propagate. After removing the short circuit, the spur/powering goes back to normal operation.

- 4, 6 or 8 spurs;
- Intelligent protection against short circuit in each spur, preventing the short circuit propagation;
- For panel mounting or field installation in junction boxes;
- Integral part of JB400 Intelligent Junction Box;
- Fast and easy installation;
- Maintenance during plant operation.





## HSC303 High Speed Coupler PROFIBUS-DP/PA for 2 or 4 channels

The HSC303 is a high speed coupler PROFIBUS-DP/PA, up to 12 Mbits that provides a seamless integration between PROFIBUS-DP and PROFIBUS-PA segments. The HSC303 requires no configuration and is transparent to the PROFIBUS-DP master, i.e., it does not need a PROFIBUS address.

- Transparent from 9.6 kbps up to 12 Mbps;
- Can directly replace non-Ex PROFIBUS-PA couplers;
- Options for 340 mA or 500 mA maximum current per PROFIBUS-PA channel;
- Can be used with intrinsic safety barriers.





## smar

## **CD600Plus** Multi-Loop Digital Controller

The CD600Plus is a versatile and reliable single module process controller. It is capable of simultaneously controlling up to 4 loops with up to 8 PIDs and sophisticated strategies with function blocks. It has a powerful multiple I/O channel hardware platform. In a single station, this high-end controller replaces as many as eight traditional controllers, numerous signal and wiring conditioning modules. The high reliability of the CD600 has earned a great reputation from a wide range of high-end users.

- Up to four independent control loops with up to eight PID functions;
- 8 analog inputs, 8 analog outputs, 8 discrete inputs and 8 discrete outputs;
- Built-in 24Vdc 200 mA power supply for up to 8 field devices;
- More than 120 function blocks are available for user programming;
- Adjustment of control options through the front panel;
- OPC server serial and/or Ethernet for HMI;
- Configuration tools available for download at no cost: CONF600PLUS, TAGLIST;
- Works with the ENET-710 for CDBUS/TCP communication.

## LC700 Programmable Controller

The LC700 Programmable Logic Controller is a powerful Universal Hybrid Controller that can be used as a standalone or fully integrated with the Smar SYSTEM302. Smar's excellence in design was consistently applied on the LC700 to make it safer and dependable even in the most demanding industrial environments and applications. As a Universal Hybrid Controller, the LC700 was designed from the begining with traditional discrete manufacturing automation tasks, continuous regulatory process control, and batch control.

- True Industrial Universal Hybrid Controller;
- Fault tolerant for high availability and many redundancy levels;
- Remote I/O for distributed and long distance data transfer;
- Ethernet and/or Serial OPC server for HMI clients;
- Configuration tools available for download at no cost: CONF700, TAGLIST;
- Works with the ENET-710 for MODBUS/TCP communication.







#### **LC800** Programmable Controller

The LC800 is a controller with Modbus-HSE protocol that provides greater connectivity and application flexibility to the system. Through I / O modules, HART protocols and Modbus devices, centralized in the discrete control via ladder logic, it allows a unique and integrated system. The two Ethernet channels ensure high control availability, deterministic pee-to-peer communication between CPUs, monitoring, and even supports redundant, giving the process a high level of security.

- Built-in Ethernet ports;
- HSE-Modbus Controller;
- Internal bus access for up to 64 conventional Input and Output modules;
- Native Ethernet communication (Foundation HSE and / or Modbus TCP);
- Serial Communication EIA-232 (Modbus-RTU and local diagnostics);
- Instantiability capability of up to 1200 functional block diagrams IEC 61131 standards and up to 100 Foundation fieldbus functional blocks);
- Supervision capacity of up to 2000 points per second;
- Ability to instantiate flexible blocks;
- Ladder language Configuration according to IEC 61131;
- Advanced control blocks;
- Redundant operation;
- SNMP support, time recording and OPC communication;
- Built-in Webserver for diagnostics and parameterization.

#### **DFI302** Process Automation and Control Platform

DFI302 is a key element for the Smar SYSTEM302 control system. Its flexible and innovative platform has a modern and economic design for automation architectures and process control of any size to meet the demands of all phases of plant life cycle. Whether in the design phase, commissioning, qualification and training, operation, maintenance or future expansion, the DFI302 maximizes the return on investment for companies of different market segments, since:

- Reduces the engineering costs through its multi-protocol, multiprocessor, and multi-user platform that allows an optimized, modular and scalable configuration, application-oriented and automation network based on high-speed Ethernet;
- Reduces the time between changes through tasks management and centralized database, besides online changes with the system in operation;
- Allows the use of the most modern and reliable technology of digital networks: FOUNDATION™ fieldbus, PROFIBUS-DP, PROFIBUS-PA, SNMP, OPC, DNP3, MODBUS, and other IEC standards;
- It is easy to integrate with safety systems and provides high availability through redundancy at all levels of enterprise automation;
- Client/Server distributed architecture and the state-of-the-art SCADA/supervisory system;
- OPC server (DA, HDA, A&E, SNMP) and time stamp records, synchronized via Ethernet network.
- Integrates all plant information, as well as constantly checks the device conditions;
- Totally integrated to the Smar asset management system, AssetView, based on predictive and proactive maintenance;
- Support for work on hazardous areas;
- Supports up to 32 redundant controllers per subsystem;
- It can work as a remote Ethernet I/O to other systems;









General controller technical characteristics:

- Up to 2 integral High Speed Ethernet channels for redundant communication on HSE and/or MODBUS TCP;
- 1 integral EIA232 channel;
- MODBUS (RTU and TCP) gateway;
- Up to 250 FOUNDATION<sup>™</sup> fieldbus function blocks instantiation;
- Up to 2000 IEC61131-3 function blocks;
- 1 exclusive channel for Hot Standby redundancy;
- Independent interlocking processing (Ladder Logic Execution) of up to 10 ms;
- Internal bus to access up to 64 I/O modules, such as:
- Analog Inputs and Outputs:
  - o 4-20 mA, 0-20 mA, HART<sup>®</sup> 0-5V, 1-5V, 0-10V and -10V -10V;
  - o Up to 8 isolated inputs or 4 isolated outputs per module;
  - Discrete Inputs:
    - o 30 Vdc, 60 Vdc, 75 Vdc 140 Vdc, 120 Vac, 240 Vac and 264 Vac;
    - Up to 16 points per module;
  - Discrete Outputs:
    - o Sink or Source transistor, Triac and NO/NC Relays;
  - Universal Temperature Inputs:
    - RTD, TC (B,E,J,K,N,R,S,T,L and U (DIN)), -50 to 500 mV Voltage,0-2000Ω Resistor;
  - High Frequency Pulse Inputs:
    - o AC and DC;
    - o Up to 100 μs.
- Support for dynamic instantiation of standard, advanced and flexible (FFB) FOUNDATION<sup>™</sup> fieldbus function blocks;
- Support for IEC 61131-3 programming language;
- Integrated webserver for diagnostics, devices' Live List, and parameterization;
- Access channels to the various protocols on the market, depending on the model selected:
  - DF63 HSE Controller and FOUNDATION™ fieldbus Bridge
    - o 4 H1 channels (IEC 61158) of 31.25 kbps;
    - o It supports up to 64 devices.
  - DF73 HSE Controller and PROFIBUS-DP Gateway
    - o 1 PROFIBUS-DP V1 channel supporting up to 12 Mbps;
    - o Class 1 master for cyclic communication;
    - o Class 2 master for acyclic communication;
    - o It supports up to 124 DP slaves;
    - o 2048 PROFIBUS discrete points;
    - o 512 PROFIBUS analog points.
  - DF75 or DF89 HSE Controllers
    - o Up to 10 ms of Ladder minimum execution time;
    - Up to 1024 I/O points.
  - DF95 or DF97 HSE Controller and PROFIBUS 1DP/2PA or 1DP/4PA Gateway
    - o 1 PROFIBUS-DP V1 channel supporting up to 12 Mbps;
    - o 2 or 4 built-in PA channels (IEC 61158) of 31.25 kbps;
    - o Class 1 master for cyclic communication;
    - o Class 2 master for acyclic communication;
    - It supports up to 124 slaves (DP and/or PA);
    - o 2048 PROFIBUS discrete points;
    - o 512 PROFIBUS analog points.
  - DF100 HSE Controller and WirelessHART Gateway
    - 1 WirelessHART channel (HART<sup>®</sup> 7 Specification);
    - o Up to 100 WirelessHART field devices;
    - o Field devices maintenance via FDT/DTM;
    - Modbus TCP and RTU (RS-485), combined scenario and native addressing;

- o HART IP Server;
- o IP66 Protection Degree;
- Operational temperature: -40 ºC + 85 ºC range;
- o Integrated webserver for diagnostic and parameterization.

## **DC302/DC303** Foundation Fieldbus / Profibus-PA Remote I / O

Allows easy integration between discrete devices such as pushbuttons, on / off valves, pumps and mats to the Foundation fieldbus and Profibus-PA system via H1 bus. It is a compact module with power, control and I / O integrated into the same equipment, making it easy to use and assemble when compared to other market solutions. The DC302 / DC303 is part of Smar SYSTEM302 solution and can also be easily integrated with other systems with these protocol standards.



- Signals: 16 isolated inputs and 8 isolated outputs;
- consumption: 150 mA and external power of 18-30Vdc;
- Support for up to 20 Foundation fieldbus blocks;
- supports flexible logic block;
- master backup capability Foundation fieldbus;
- Supports EDDL / FDT / DTM;
- Protection IP20, VBGA and others;
- DIN rail mounting.



## smar

## **Measurement System**

## AuditFlow Flow Measurement System

Compliant with up to date international standards for custody transfer applications and flow measurement systems, AuditFlow provides a comprehensive solution for Electronic Flow Measurement. AuditFlow includes real time flow correction calculation, data security, audit trail and support to measuring activities in order to fulfill every requirement for configuration, parameterization and field network inspection. The HFC302 module is the AuditFlow flow computer. It is fully configurable and designed with leading edge hardware and software concepts for measuring, controlling and correcting liquid and gas flow rates. The HFCView software complements this solution with a complete human-machine interface.

- Custody transfer and fiscal measurement;
- Inmetro and NMi certification for liquid and gas in fiscal measurement and allocation measurement;
- NMi Certin B.V. certification in compliance with MID 2004/22/EC (OIML R117-1:2007, EN12405-1:2010, Welmec 7.2);
- Reduced uncertainty with the use of FOUNDATION™ fieldbus digital architecture, thus eliminating the A/D and D/A conversions of conventional systems;
- Compliance with ASME, OIML, GPA, ISO, AGA, API, EN12405-1 and Welmec 7.2 Standards;
- Supported flow meters: differential pressure, turbine, ultrasonic, positive displacement, Coriolis, VCone, Wafer Cone;
- Suitable liquids: crude oil, refined products, lubricating oil, LPG, water and ethanol;
- Suitable gases: natural gas, steam, humid steam, argon, oxygen, nitrogen, carbon dioxide and ammonia;
- Prover types supported: Piston, Ball, Tank and Master Meter;
- Configurable in user-friendly languages as Block Diagrams and Ladder;
- Modular and expansible I/O system;
- Based on international digital communication standards: FOUNDATION™ fieldbus (H1 and HSE), OPC, MODBUS RTU, MODBUS TCP/IP, Ethernet TCP/IP and HART<sup>®</sup>;
- Report storage in databases;
- Remote SCADA architecture via radio or GSM/GPRS;
- Outstanding applications on exploration and production, well test, allocation measurement, transportation and distribution of gas or liquids.

## **Solution Provider**

#### **Solution Provider** Fieldbus device development kit

A complete package to incorporate fieldbus technology into automation equipment including:

- Function blocks that perform the basic automation functions. They are dozens of transducers, Input, Output, Control, and MODBUS blocks that process external parameters according to specific algorithms and internal set of control parameters;
- Interface cards with respective software for integration of any conventional fieldbus device to the network;
- Fieldbus device development kit;
- Communication Stack;
- Custom-made projects.

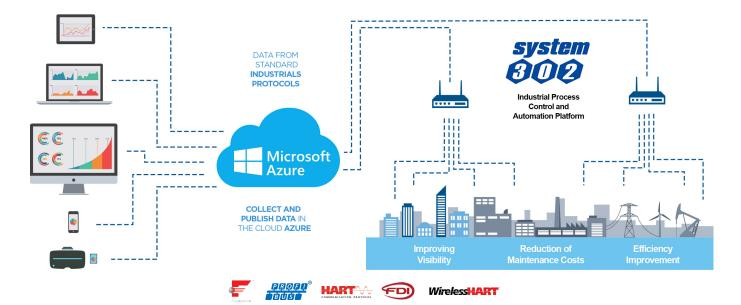






## **Control System**

#### **SYSTEM302** Process Control System



Designed in an innovative way and focused on results, the SYSTEM302 provides unparalleled, safe competitive advantages with operational excellence. Its main features are:

- Business solution allowing the integration among control, information and corporate systems;
- Scalability and flexibility in the architecture expansion to meet new production demands;
- Provides compact, robust, safe and fully integrated projects;
- Asset management which, through digital communications, facilitates the collection of plant information, storing them in a single database, making them available in any company site at any time;
- Total connectivity with open and global-standard automation technologies. Its infrastructure based on HSE (High Speed Ethernet) network allows connectivity with several protocols: FOUNDATION<sup>™</sup> fieldbus, HART<sup>®</sup>, MODBUS, PROFIBUS-DP/PA, OPC, DNP3, and others;
- Real-time data analysis allows making business decisions faster and focused on the best results;
- Features compatible with industry 4.0, such as cloud connecting.

The SYSTEM302 has a complete applications platform for configuration, operation, maintenance and analysis of control systems. Here are its components.

#### AssetView & AssetView STANDALONE

Industrial Assets Online Management System

Asset management systems enable real-time access of valuable functions through digital communication technologies, such as diagnostics and statistics for automatic operation and identification of equipment. The stand-alone version allows their use on third-party control systems.

Some of these products features are;

- Remote configuration and reconciliation of data stored in the equipment itself or in a data base;
- Management of orders of service and asset records without self-diagnostics, as for motors and other devices;
- Costs reduction focused on predictive and proactive maintenance;





## **Control System**

- Technologies supported: FOUNDATION<sup>™</sup> fieldbus, PROFIBUS, HART<sup>®</sup>, OPC, FDT/DTM, SNMP and data bases as SQL and Oracle;
- Equipment calibration and configuration;
- Plant condition monitoring;
- Equipment monitoring and information storage;
- Internet equipment management;
- Increase of repair reliability, availability and speed.

#### **FBTools**

#### Tool for Firmware Upgrade

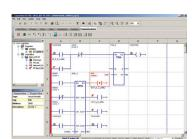
FBTools is an application which allows the firmware upgrade of any Smar field device -FOUNDATION<sup>™</sup> fieldbus and PROFIBUS PA, PCI302 cards, DFI302 controllers and communication gateways such as the FB700, MB700, and HI302. This tool also allows configuring TCP/IP properties of those modules network interfaces.

LogicView	for	FFB
-----------	-----	-----

Ladder Logic Configurator, IEC 61131-3 standard, for the DFI302 controller line

LogicView for FFB is the IEC-61131-3 standard tool to implement logic networks and interlocking for process control, dedicated to DFI302 controller line. The control strategy is achieved with logic networks in Ladder style which supports integration with a rich library of built-in function blocks, and also FOUNDATION<sup>™</sup> fieldbus and flexible function blocks (FFB). The network manager supports enabling, disabling and changing of the logics (nets) execution order.

- It can handle manufacturing and process control applications;
- Ladder Logic language IEC 61131-3;
- A large function block library with almost a hundred functions (PID, Math, Status, Alarm, etc);
- Checks the consistency of the configuration against the hardware;
- Built-in simulator;
- User-friendly interface;
- Many features that makes easier ladder diagram editing and construction;
- Creation of templates for control strategies.





Houber Preze, choose device encoded Installer/Pressee V Installer/Pressee 0	= A	Contra-store and
	*****	Invertication
	Arner	
No constraints of the second s	applications .	Coned
Not Texa and the second	Control Modular	Dowiked Options
	Leges	
	+ Derror	
		-90
Pages	FallDeston	P#700
	Equipment Dutchaire	famous F
Paper		Taxa Provide State
	od fan	
	10ver	
	Tools Maard	
	Ter .	
	C LI CARRA	Canal Mer
	perma	
	Burley	0
1		
	and the second s	
	nes Manaper	
-		



#### ProcessView

HMI and SCADA modular solutions suite enabled for Internet

Advanced component for process visualization, data acquisition, alarm, trend analysis, batch control and much more. The ProcessView is the standard option for workstation operation package of the SYSTEM302. It is modular and offered with 3 basic packages: GraphWorkX, AlarmWorkX, and TrendWorkX for process visualization, acquisition and management of alarms; trending acquisition and management, respectively.

- Ease of configuration, visualization and maintenance, including support for Alarm & Events OPC server;
- Compatible with multiprocessor workstations and multimedia resources for PDAs and SmartPhones;
- Data mining advanced functions;
- Feature of historical and trend video replay;
- Possibility of local setting of the client station language, regardless of the server language;
- Optimized module for recipe management;
- SNMP connector and time stamp through field device or local time server;
- Support to SQL.

#### ProfibusView

#### Profibus PA Device Parameterization Software

ProfibusView is a tool to parameterize PROFIBUS PA field devices. This software can use DF73 module as router for acyclic configuration information or USB PBI interface (PROFIBUS Interface) to communicate with the plant equipment with the following features:

- Calibration;
- Monitoring;
- Online and offline parameterization;
- On-line equipment diagnostics;
- Reconciliation of information from calibration and parameterization backups.

#### **PBI-PLUS**

#### Advanced PROFIBUS PA Interface

PBI-PLUS is a USB communication interface used to connect PROFIBUS-PA devices with any maintenance or asset management system based on FDT/DTM technology, like AssetView. The dedicated application ProfibusView is ready to be used with PBI-PLUS. The installation driver creates a virtual serial port that allows local or remote configuration in the PROFIBUS PA network. Thus, this powerful interface offers great advantages as the possibility of workbenchapplication, where no extra power supply or coupler DP/PA are needed, or alternativelly, it creates a seamless connection to the operational PROFIBUS-PA channel without interruptions.









## **Control System**

#### Studio302

#### SYSTEM302 applicative management system

The Studio302 is the SYSTEM302 initial tool. It is easy to use and integrates all applications included in the Smar automation system. The Studio302 has extended functionalities such as managing the single system database.

- Automatic summary of the system topology;
- Automatic device detection;
- Audit reports;
- System alteration tracking;
- System inventory performing;
- Uses Windows Security for access control;
- Link diagnostics;
- Automatic creation of shortcuts for areas, control modules and ladder diagrams.

#### **Smar OPC Servers**

The use of OPC servers through open standards allows any OPC client to access data from all of the system networks, through a supervisory. The supervision can be done by local (COM) or remote (DCOM) access, and because it uses the same technology, the fieldbus configuration can also be done the same way and with multiple users. To the SE (Smar Ethernet) network Smar provides the DFI OPC Server, and to the HSE (High Speed Ethernet) network provides the HSE OPC Server. They are in compliance with the OPC DA standard for supervision. Besides, Smar also offers the OPC A&E for alarms and events, the HDA server for standardized access to historical data, and the SNMP OPC server for controller diagnostics. The servers are tested and validated by the OPC Foundation through self-test tools and also in interoperability events, thus demonstrating robustness and compliance with the OPC standard.

- All fieldbus interfaces supplied by Smar include their respective OLE Servers, which provide connections with one or more HMI simultaneously;
- These servers also provide fieldbus network configuration using OLE interfaces, so that all the supervision and configuration steps can be done across a network environment by using the Microsoft DCOM;
- This open architecture provides flexibility for systems of all sizes.

#### Process Equipment Database

#### Plant Information Management software

With this tool, the user is able to organize and explore all system information, centralizing them into a single local database. It also allows:

- The creation of information nodes, gathering the device specific attributes, common links and attributes inherited by the node;
- The device specific attributes are: links to documentation files, device images and pictures, web pages, process supervision screens and executable files.

Par Selling Sold Mode - Mar Mear	avverit Dailabaum Nyatirem 202 L L	ogged as Learch	a forme						101
🔟 요 옥 🚊 다, 🗢 💌 🤅	1	■ 製品 →	E 2 (	षु ् 🔛 🕷	0				
A	Areas I She Sear I Car								_101 ×
California (Caluar	Areas							1	31
R- CA. Applications	Dame	File		Eath.		-			
	Accesseria (do			E/(5/57EM302	7.1.TiCode	e elizad	forkspace*	Clert/Catie/5	yale
- K Custed Meddea	Cumality FF a FB.	Exemple SENSE E		EADVETER302	7.1.7/Code	ration	webstam'	clast/cation/A	yate_
- Legis	Teda	Teste	Teste El		7.1.7/Config.	interest	rutapad	clast/cutied &	with
10 - St. Patront Desilant	Assetien	Acception Err		CASYSTEM NO	ALECorfe	rtim	workspace'	Client/Callino/S	v
S nethern	North Statements								. IO X
B 🔅 Tanka	Control Modu							L	•
- D Accetion	CONTROLES PED		Area			_			_
- 1 0 0 0 mm	INTERTRAINMENTO		Demokit						
TT Patrols Mand	Control Nodule 1		Teste						
-B more									
- Cel Lionas	Field Devices Ltd.								10X
and Lapitolean	Field devices								-
2 Industries	[24] Devices, [0] Onl		(0)Com	issianed, [ 24 ] U					
No tracentities	Device Ten De	noise 10		Enstant	Bridge Teg	Part	Gaba	Commissioned	Anton
- C terrer Manager				HG	Cfill-teste		Officine	No	Faidbar
	Cavice 1			HS	DF12-faulte	1	Off-Line	80	rieldes
Execution Section		nt evallable		PROF	Phurlos	3	05404	Not available	Inflore
Tertim	* *								2

a mai ini mai	Serveral Hill For		Advantati 10	f. Manhacance	rmin 1 aut	LINAL			 
Setwork .								1	
Date .	Supervision	-		1000					
nga -	Scar Park	P	a Tan	000 Xon	· -				
	Aprils								
	device, bit	privering.		Pate	e NICAP al 1800	and NC			
	E »	4005 44	-						
			s		large.	Intrina			
	56 1	Source 1	di Stanie Z	07			_		
	SE SE	Source 1	di Source 2	20	255	ALS	_		
	SE IN NOT VILLO. ACTIVE	District 1	0 0	0% 183 184 184			_		
	SE SE	Source 1	di Source 2	Dri D.Z. Serve	225	A55	_		
	SE SI NOT VALID. ACTIVE: TEDAL	0420 504001 0 0	0 0 0	and a second	225	A55	_		
	SE IN NOT VILLO. ACTIVE	0420 504001 0 0	0 0 0	Dri D.Z. Serve	225	A55	1		
	SE SI NOT VALID. ACTIVE: TEDAL	Disate 1	0 0 0	and a second	225	A55	_		
	SE 14	Boards - CALIN Source 1 0 0 0 0 0 0 0 0 0 0 0 0 0 0 0 0 0 0 0	10 10 10 10 10 10 10 10 10 10 10 10 10 1	and a second	225	A55			

File Settings Tasks Window Help	vent Dutubase: System 2021 Logged as: Exandre Terres - (System 202 Madio - Process (gagement Bathlaser)	_181X 181X
🖸 🕰 🍳 🚊 (L 🗢 🛎 🤇	○ ● ● ● ● ● ● ● ● ● ● ● ● ● ● ● ● ● ● ●	
n Tener 😸 2 References Consideres	Process Equipment Database	Ĺa
	I Stopper Hill	4
	- @ Smarweb	
S K Applications	R da Tandem	
Control Mulder	- Q Smar web	
	- M Detillery	
	- Tandem chart	
Di S. Betret berter	e 🗰 Hell 1 - 2 Strar web	
La net berne	- W Distillary	
	- 3 Dubliary - 5 Tandem chart	
Present Epigment Database	Hoter 1	
Tells	Dirbine j	
	10 m Ha 2	
- D Assettien	Demokra IV a PR	-
illi ort bior	Cantrol Module 1	
	In the Alashut Distillation	
The Partners Wand	R Cittlery	
- Banna	R. Columns A and B	
- Con Linner	0.0 Tek	-
an Lines	Action or Information Aspect	
- 3" Performer	H EASISTEMBE 7.1. Strucessiles/Unieth/Demokit. Nuclear/WAcologi	
Trainer Ver		
- G terrer Hanaper		
Typose		Chose Help
Tatles 2	el	



## **Control System**

#### SimulationView

#### Strategy Simulator

It is a strategy simulator, totally integrated to the SYSTEM302, developed specifically to simulate control strategies with FOUNDATION<sup>™</sup> fieldbus function blocks and ladder logic IEC 61131-3 standard.

- Accesses data directly from the SYSTEM302 database;
- The SYSTEM302 application tools use the simulation automatically and transparently;
- The simulated data are visible through the SYSTEM302 OPC<sup>™</sup> Server;
- Any supervisory software and SCADA based on OPCTM can benefit from the simulation;
- Very useful for operators training. It can be used in an academic environment for teaching control and automation, application testing, help in the development and improvement of industrial processes.

#### Syscon

#### System Configurator

The Smar System Configurator is the software tool that configures, maintains and operates the FOUNDATION<sup>™</sup> fieldbus, PROFIBUS and MODBUS products line, through a personal computer with a field interface. With a friendly HMI, the Syscon provides a productive and efficient interaction with the user, without prior knowledge of the software.

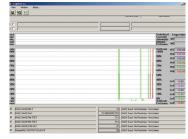
- Automatic export and creation of OPC tags;
- Local or remote OPC access;
- Offline and online configuration and Live List;
- Reusable templates for devices, bridges, controllers and control strategies;
- Automatic calculation of macrocycle;
- Several levels of downloads: plant total, partial or incremental.

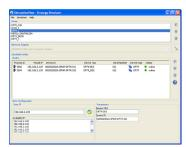
#### TagView

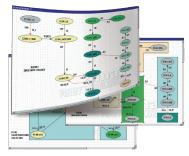
#### **OPC Client Application**

smar

An integral part of SYSTEM302, the TagView is an OPC client that allows connection with any OPC DA 2.05a server on the market. It provides, through its browsing features, the entire addressing available, allowing the items displayed to be added to the supervision. The OPC items can also be added by importing them from a list of tags. Through the history window, the trending chart with previously selected items can be shown in real time. When using the monitoring window, the optimized supervision by exception is enabled, i.e., the OPC server notifies the TagView only when the variable is changed. Thus, it hastens the test phases of the control loop project and allows the independence of the supervisory systems.







## **Didactic Products**

### **PD3** Didactic Pilot Plant

Smar Didactic Pilot Plant, trainings and technical update in control loops for industrial automation processes, reproduces in a simple and objective manner, the operation of several control loops that can be implemented for an industrial plant. Using the same field instruments and software tools that configure and operate large scale applications. The Smar Didactic Pilot Plant compact structure represents all of the components of an automation control, which can be manipulated and monitored by instructors and learners. Control loops in the Smar Didactic Pilot Plant reproduces the same characteristics found in an industrial plant by field instrumentation experts, which means learners, as well as their instructor, are provided with the state-of-the-art technology available in the market, on their own Learning and Practice Center. The Didactic Pilot Plant incorporates previously configured control loops, but the flexibility to configure the devices allows new control loops to be created with no need to restructure the physical location of the devices, therefore adapting the Didactic Pilot Plant performance and integration to any teaching methodology.



- Available for the most modern technologies: HART<sup>®</sup>, FOUNDATION<sup>™</sup> fieldbus and PROFIBUS protocols;
- Easy to install, operate and execute maintenance;
- The most flexible, modern and robust in the market;
- Distinct mechanical characteristics;
- Compact lightweight structure in Aluminum;
- Easy to move and transport, no need to disassembly any element;
- Device configuration flexibility;
- Simulate a real industrial plant using the state-of-the-art technology;
- Configure and control the main measuring variables of a real plant;
- Control loops previously provided by Smar;
- Create custom control loop strategies;
- Designed for students and professionals in the Control and Automation Area;
- Wheels at the base of the structure facilitate transportation;
- Tanks and tubes built in Stainless Steel;
- Command and Operation Front Panel;
- Monitored and operated by one or several remote supervision workstations.

Smar understands the importance of being as close as possible to a real industrial plant during the learning process for technicians, engineers and Instrumentation students. Smar has a dedicated division for the interface between educational institutions and the company. In addition, Smar provides optional didactic kits, instruments, support and specialized training for schools and training centers. Smar noticed the importance for new technicians and engineers of being closer to a real industrial plant during the learning process, and the Didactic Pilot Plant provides control and supervision processes in a compact system but consistent to the Industrial Automation environment.



## **Didactic Products**

#### **DIDACTICAL KITS**

The new Smar didactical kits are available on FOUNDATION<sup>™</sup> fieldbus, PROFIBUS-DP and PROFIBUS-PA technologies (with possibility of PROFIBUS-DP+PA on the same kit), HART<sup>°</sup> and WirelessHART. One of their major differentials is the possibility of communication between the different technologies. The new didactical kits work as Mini-Didactical Plants. Teachers and instructor get a powerful tool on the tuition of industrial automation and industrial networks, since with they provide practical classes of most subjects included in the grid of the best professional formation courses on the sector. Get to know them by asking a visit from our sales team.

Smar Didática.

Spreading Industrial Automation knowledge.







## **Services and Support**

SMAR offers customers first-class technical support and services with a highly specialized, experienced team. We guarantee the maintenance of your system by supplying quality spare parts and services rapidly, in all stages of the project and plant maintenance.



#### **Online Support**

We provide information and technical support via the Internet at www.smar.com/en/support, where customers can find detailed information about SMAR products and services. Registered users may submit technical questions and visit the Most Frequent Asked Questions section. Responses are quick, usually in less than 24 hours, by chat, e-mail or telephone (except on weekends and holidays). Our support team is made up of qualified engineers and technicians who provide basic consultation and assistance for initial configurations and engineering.

#### **Technical Assistance**

SMAR provides a technical assistance. Requests can be submitted by telephone: (+ 55 16 3946-3594 and + 55 16 3946-3599) or websupport www.smar.com.

The Technical Assistance and Support Departments provide the following services:

- Electrical installations and instrumentation projects;
- Execution or supervision of instrumentation and electrical installations;
- Certifications for installation of analog or digital instrumentation;
- Pre-commissioning and commissioning of systems;
- Plant start-up follow-up and support;
- Assistance to the project operation;
- Support during plant outages for corrective, preventive and predictive maintenance;
- Emergency device support and repairs.

They also offer preventive maintenance contracts for systems and field devices.





## Assembly of control cabinets, commissioning and start-up

Today, there is a growing trend in the process industries to shorten the period required for executing projects and starting up plants. Experience shows that in the commissioning stage, it is common practice to involve several primary suppliers in discussions regarding project scope and responsibilities. Many times, however, the delivery, acceptance and approval of an automation system is impaired by the lack of definition of responsibilities.

The choice of an automation provider capable of supervising most of the project stages avoids potential disagreements that may endanger the success of the undertaking.

To avoid these difficulties, SMAR offers expert Applications and Project Engineering Departments, as well as an Assembly Department that can design and build control cabinets on its own or based on the client's project. We provide complete documentation, including manuals, inspection procedures and checklist, with a view to the acceptance FAT, SAT and SIT tests, compliant to the IEC 62381 standard.

Customer benefits are even greater when you take into account the services provided by our Technical Assistance Department, such as electrical and mechanical installation for field equipment, communication networks, etc.

The high quality and reliability of SMAR products are demonstrated in our cabinet solutions. Our broad experience can be seen in thousands of cabinets in operation worldwide. Let us make your startup and maintenance faster, safer and more reliable.





## **Training and Support**

SYSTEM302, based on the Microsoft Windows platform, provides applications and interoperability with the main digital protocols available in the Industrial Automation market. Configuration manuals for software, hardware, installation and system maintenance, together with SMAR training modules, enable the user to develop new projects in a clear and dynamic way.

SMAR provides complete packages to meet all your needs, including training, services, maintenance and technical support. Through our worldwide network of business and engineering offices, technical services, system integrators and sales representatives, we are able to provide industry-leading technical services both in the field and via the Internet. This ensures a fast and secure transfer of files and information helping to finalize projects and services without delay.

#### Training

Training modules cover the basic and advanced aspects of our products, as well as the protocols and technologies applied to the project. Specific training on maintenance or other activities may be conducted at our training centers in Brazil and the United States, or at the customer's own facility. As a qualified provider of industrial automation products and services, SMAR offers trainings to meet different customer requirements:

- Specification and configuration of automation systems and workstations;
- Installation, configuration, operation and maintenance of field devices;
- Basic instrumentation for process control;
- Automatic process control;
- Utilities control;
- Digital technologies and protocols.





## **Engineering and Project**

SMAR has several groups of specialized professionals offering valuable contributions to various types of process control. Our company, with its dual role as system provider and device manufacturer, has comprehensive knowledge about control system selection and installation. Our project teams also specialized in other aspects of systems engineering, such as computers, network infrastructure and wireless devices.

#### Building your own system

In some cases, users prefer to develop their own automation system and keep their process secret. The high degree of openness and easy of use with SYSTEM302 enables the user to implement the system on their own with SMAR support. Under this scenario, the user acquires the confidence needed to carry out maintenance and future updates. They can also realize initial savings that may be expanded from time to time. Consequently, the user is better positioned to solve possible difficulties, always counting on SMAR's recognized technical assistance on a periodic basis.





## **Engineering and Project**

Most customers prefer a complete SMAR solution when acquiring their initial SYSTEM302. However, SMAR also partners with integrators in various regions throughout the world who can engineer and support SYSTEM302 installations on a local basis. In most cases, the best approach is to let SMAR's experienced team oversee the initial project and commissioning, while the customer handles system installation and maintenance.

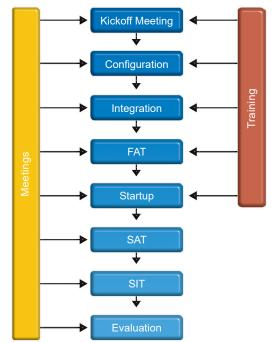
A SMAR project group can supervise the entire job, starting from the basic system engineering.

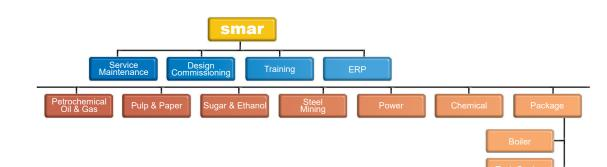
Preparation and configuration of operator workstations and the Factory Acceptance Test (FAT) can be done at a SMAR facility under the user's supervision. System Acceptance Tests (SAT) and Field Integration Tests with all the field devices are also available options.

#### Our systems

SMAR can develop program applications executing measurement, control, logic sequencing and functionality according to instructions provided in user documents. These may include flowcharts, logic diagrams, cause and effect tables, and other descriptive operational papers.

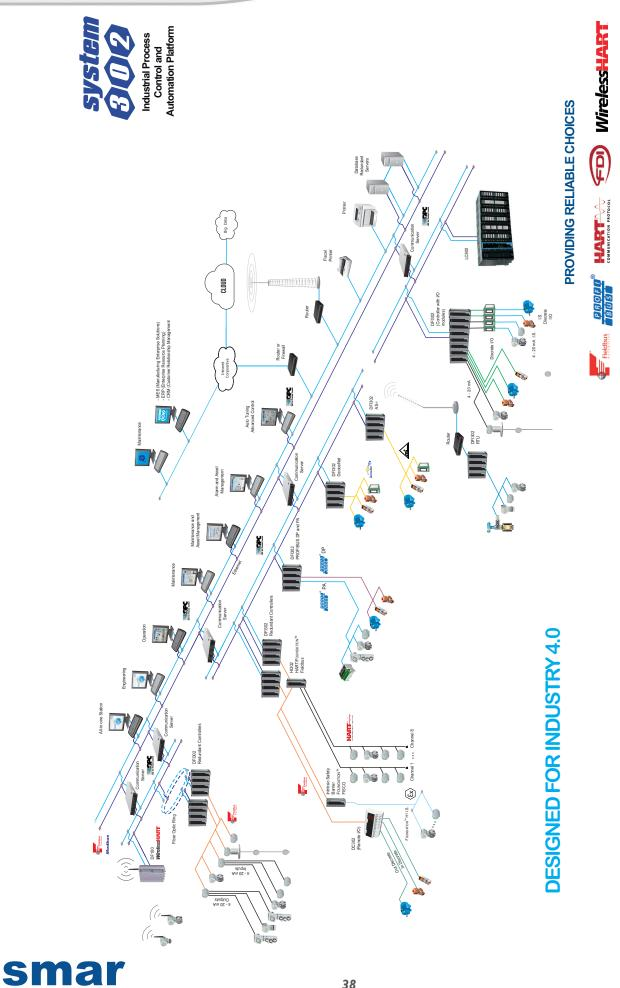
The projects managed by our company are supplied with the complete system documentation, including programs and configurations, connection schemes, cross-reference and manuals.





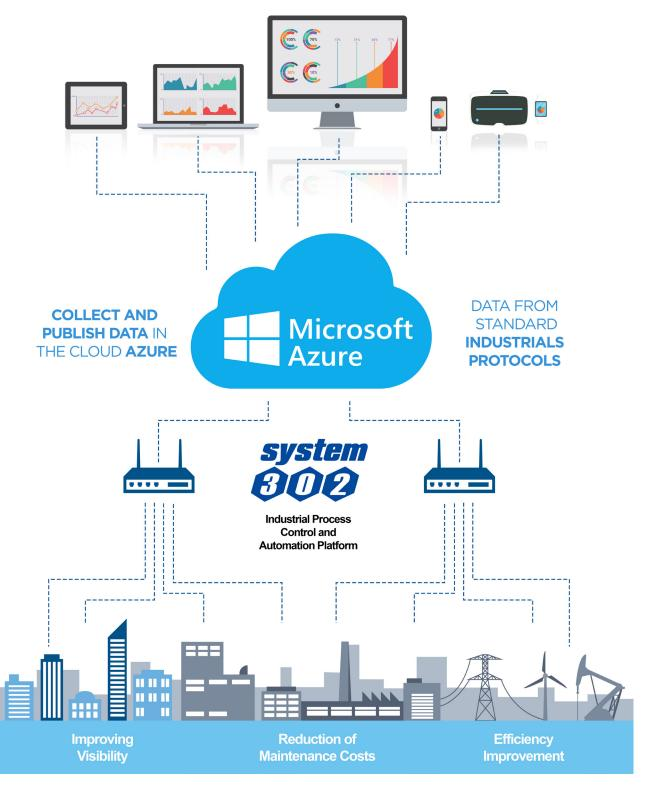


## **SYSTEM302** Architecture



## **Industry 4.0**

# INDUSTRY 4.0 by smar







Rua Dr. Antonio Furlan Junior, 1028. Sertãozinho, SP CEP 14170-480 E-mail: insales@smar.com.br | Phone +55 16 3946-3599 | Website: www.smar.com

Specifications and information are subject to change without notice. Up-to-date address information is available on our website.



 $^{\odot}$  Copyright 2019. NOVA SMAR S/A - all rights reserved.